

# LL174 Series

# High Intensity Bar Lights

# Product Highlights

• High intensity bar light with a large degree of available customization.



# General Specifications

	Color	24V Current	All Other Controls				
Electrical Specifications	365, 375, 385, 395, 405	0.37A Max per 6 inches					
	455, 470, 505, 530, WHI	0.37A per 6 inches	0.35A Max per 6 inches				
	590, 625, 660, 730	0.30A Max per 6 inches					
	850, 940	0.38A per 6 inches	0.20A Max per 6 inches				
Normal Operating Temperature	0 - 60°C						
Weight	Sealed Per 6" - 195.10g (6.88oz)						
	Nonsealed Per 6" - 193.26g (6.82oz)						
Standard Cable Information	2 m long -0/+150 mm (80" -0/+6") - 105°C rated PVC jacket, foil shield with drain.						
	Exempt Applicable Wavelengths: 850, 940						
Photobiological Risk Factor	Group 1 (Low-Risk) Applicable Wavelengths: 455, 470, 505, 530, 590, 625, 666, 730,						
	WHI						
	Group 2 (Moderate-Risk) Applicable Wavelengths: 365, 375, 385, 395, 405						
Compliance	CE, RoHS, IEC 62471						

**IP Rating** 

IP65 Sealed, IP50 Nonsealed

Lumen Maintenance

L70 = 50,000 Hours

## Part Number Key

Model	Lens Type	Emitting Length (in)	-	Peak Wavelength	Connector/ Control	Heat Sink Option	Washdown Option	Light Conditioning Option	-	Alternative Connector
LL174	Х	XX	-	XXX	XX	Х	Х	Х	-	XXX
LL174	N (Narrow)	06" increments up to 84"		365 (UV) <sup>3</sup>	C1	H <sup>2</sup>	W <sup>4</sup>	D (Diffuser)		M8 <sup>1</sup>
	M (Medium)			375 (UV) <sup>3</sup>	C5			P (Polarization)		M12 <sup>1</sup>
	W (Wide)			385 (UV) <sup>3</sup>	IC					
				395 (UV) <sup>3</sup>	13					
				405 (violet) <sup>3</sup>	138					
				455 (royal blue) <sup>5</sup>	14					
				470 (blue) <sup>5</sup>	24					
				505 (cyan)						
				530 (green)						
				590 (amber)						
				625 (red orange)						
				660 (red)						
				730 (IR)						
				850 (IR)						
				940 (IR)						
				WHI (white)						

Example Part Numbers: LL174N06-470C1HWD LL174W24-625IC-M12 Beam Angle (FWHM): Narrow = 8° Medium = 21° Wide = 29° <sup>1</sup>Available with IC, I3, I3S, I4, and 24 V options only <sup>2</sup>Not available over 72" lighted length <sup>3</sup>Only available with medium lensing and not available with polarizer or diffuser option <sup>4</sup>Not available over 48" lighted length <sup>5</sup>455 nm & 470 nm will reduce the life of the polarizer

## Change Notice

PCN No: 144

Date Issued: February 22, 2018

Notice Type: Product Change

Type: Washdown Lights

Change Notification Summary

LL174

Advanced illumination (Ai) is improving the way we manufacture washdown lights which will change their outward appearance. We will be replacing the black cordstock with clear flowable silicon. This change will provide a more durable finish and will effect the following lights: AL116, AL126, AL143, AL179, AL295, BL128, QM116, QM126, LL174 and SL147.

Please contact your Ai Sales Representative if you have any guestions.

Washdown Lights Flowable Silicon

PCN No: 120

Date Issued: May 27, 2016

Notice Type: Product Revision Change/Discontinuation

Product Type: LL174, LL5806, LL6212 & amp; LL6324

Change Notification Summary

In an effort to improve our products, Advanced illumination (Ai) will update the LEDs used in the LL174 design. This change will result in a brighter, more uniform light. Customers may still buy the current revision of the LL174 until December 2nd of 2016. After that time, orders for these products will be converted to their respective LL174 Revision A models.

In addition; the LL5806, LL6212 and LL6324 base PNs will changed to LL17406L, LL17412L and LL17424L respectively. Customers may still buy the current revision of the LL5806, LL6212 and LL6324 until June 30th of 2017. This LED change will result in additional wavelengths being available: 375nm, 385m, 405nm, 455nm, 505nm, 660nm, 730nm, and 940nm. Additionally the White LED color temperature will be changing from 6100K to 5500K.

Orders for dash numbered versions of LL174 will be honored until June 30th of 2017. Ai will be actively working with customers for those products to simplify the transition.

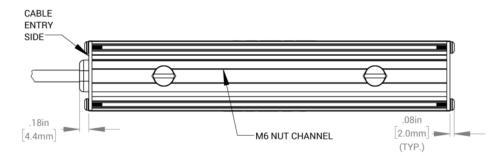
Please contact your Ai Sales Representative if you have any questions.

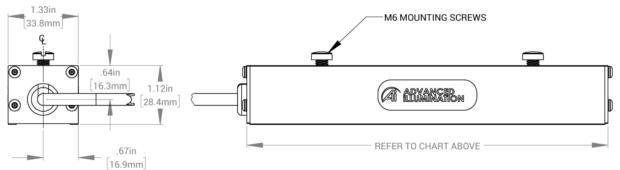
PCN 120

# Mechanical Specs

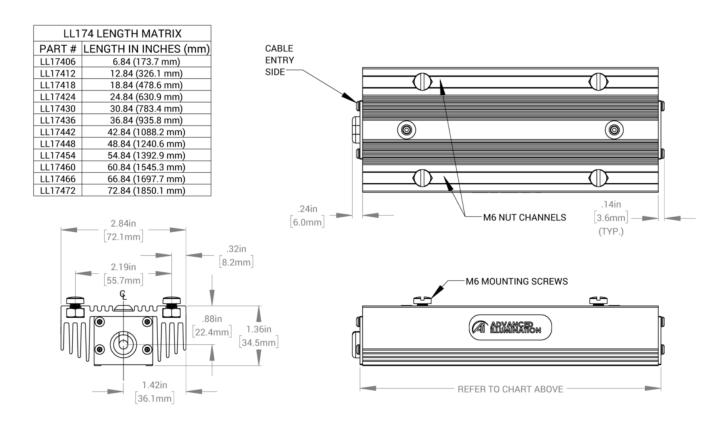
### [ NONSEALED ]





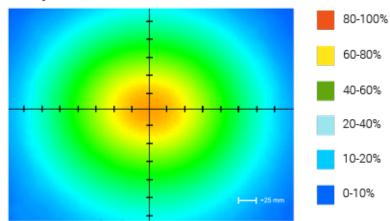


### [ HEATSINK ]



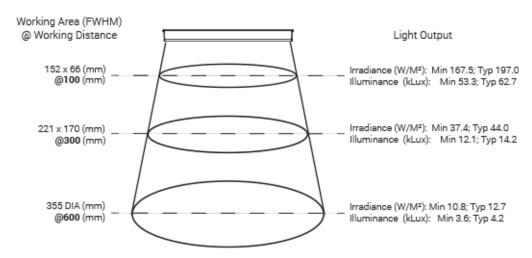
## Optical Specs

### Intensity Distribution



Optical measurement taken using LL17406-WHIIC Rev. A @ 300mm

# Area of Illuminance & Intensity



### Standard Flying Lead Functions for 24V, IC, I3, I3S, and I4 Control Options

	COLOR	24V FUNCTIONS	IC FUNCTIONS	13/13S FUNCTIONS	14 FUNCTIONS
	BROWN	24 V DC	24 V DC	24 V DC	24 V DC
	WHITE	N/A	0-10 V ANALOG DIMMING	RESERVED	NPN/ACTIVE LOW TRIGGER
	BLUE	DC GND	DC GND	DC GND	DC GND
	BLACK	N/A	PNP/ACTIVE LOW GATE	PNP/ACTIVE HIGH TRIGGER	PNP/ACTIVE HIGH TRIGGER
	GRAY	N/A	N/A	0-10 V ANALOG DIMMING	0-10 V ANALOG DIMMING

The functions listed above are applicable when this product is configured with built-in 24V, IC, I3, I3S, or I4 control, without the optional A-coded 5-position Male M12 or A-coded 4-position Male M8 connector.

#### M12 Connector Pinout Functions for 24V, IC, I3, I3S, and I4 Control Options

	PIN	24V FUNCTIONS	IC FUNCTIONS	13/13S FUNCTIONS	14 FUNCTIONS	
2——————————————————————————————————————		24 V DC	24 V DC	24 V DC	24 V DC	
5 0 0 3	2	N/A	0-10 V ANALOG DIMMING	RESERVED	NPN/ACTIVE LOW TRIGGER	
	3	DC GND	DC GND	DC GND	DC GND	
3——4	4 4 N/A		PNP/ACTIVE LOW GATE	PNP/ACTIVE HIGH TRIGGER	PNP/ACTIVE HIGH TRIGGER	
	5	N/A	N/A	0-10 V ANALOG DIMMING	0-10 V ANALOG DIMMING	

The functions listed above are only applicable when this product is configured with built-in 24V, IC, I3, I3S, or I4 control, with an A-coded 5-position Male M12 connector.

#### M8 Connector Pinout Functions for 24V, IC, I3, I3S, and I4 Control Options

PIN		24V FUNCTIONS	IC FUNCTIONS	13/13S FUNCTIONS	14 FUNCTIONS	
3——————————————————————————————————————	1	24 V DC	24 V DC	24 V DC	24 V DC	
42	2	N/A	0-10 V ANALOG DIMMING	0-10 V ANALOG DIMMING	0-10 V ANALOG DIMMING	
	3	DC GND	DC GND	DC GND	DC GND	
	4	N/A	PNP/ACTIVE LOW GATE	PNP/ACTIVE HIGH TRIGGER	PNP/ACTIVE HIGH TRIGGER	

The functions listed above are only applicable when this product is configured with built-in 24V, IC, I3, I3S, or I4 control, with an A-coded 4-position Male M8 connector.

For details on operating configurations without built-in control (C1, C5, Q1, and Q4 control, when available), please refer to Advanced illumination's controller manuals.

## Control Specs

#### C1 CONNECTOR

For use with: DCS Series Controllers

Strobe/Continuous Controllers

### **C5 CONNECTOR**

For use with: Pulsar 320

High Power Strobe only Controller

### ICS 2 (IC)

In-line Continuous Controller

Powered with: **24V Power Supply** 

### ICS 3

In-line Strobe/ Continuous Controller

**Default On** 

Powered with: **24V Power Supply** 

### ICS 3S (I3S)

In-line Strobe/ Continuous Controller

**Default Off** 

Powered with: **24V Power Supply** 

### 14

In-line Strobe/ Continuous Controller

Powered with: **24V Power Supply** 

### **24 VOLT**

Flying/Tinned Leads

Powered with: **24V Power Supply** 

### Warranty Information

Every Advanced illumination, Inc. (Ai) product is thoroughly inspected and tested before leaving the factory. Products are warranted to be free of defects in workmanship and materials for a period of FIVE YEARS from the original date of purchase. Should a defect develop during this period, customers may return the complete product, freight prepaid, to one of Ai's distributors or to the Ai factory. All product warranty returns require a Return Merchandise Authorization (RMA) number which is obtained from Customer Service. The RMA number must be clearly marked on the outside of the package. Ai will inspect the unit, and if a defect is found will, at our option, repair or replace the product without charge. Ai disclaims liability for any implied warranties, including implied warranties of "merchantability" and "fitness for a specific purpose." For products under warranty that have since been discontinued, Ai will make an effort to replace with equivalent parts; for circumstances that do not allow for equivalent replacement, Ai reserves the right to repair or replace these products with an updated version. Ai cannot be held responsible for the unauthorized or inappropriate use of its products. Any unauthorized repair or modifications will result in a voided warranty.

No Liability for Consequential Damages: In no event shall Ai be liable for any consequential, special, incidental, or indirect damages of any kind arising from the sale or use of the products.

### Electromagnetic Compatibility

This product was tested and complies with the regulatory requirements and limits for electromagnetic compatibility (EMC) as stated in the product specifications. These requirements and limits are designed to provide reasonable protection against harmful interference only when the product is operated in its intended industrial electromagnetic environment. To minimize the potential for electromagnetic interference or unacceptable performance degradation, install and use this product in strict accordance with the instructions in the product documentation.

### Customer Service

For information on existing orders, or to make an order adjustment, contact us Monday through Friday 8:00 am to 5:00 pm ET or send an email to orders@advancedillumination.com.

## Company Information

### **Advanced Illumination**

440 State Garage Road, Rochester, VT 05767

Phone: 802.767.3830 Fax: 802.767.2636

Email: info@advancedillumination.com

Web: advancedillumination.com

© 2021 Advanced illumination Inc. All rights reserved