


BT Series

MicroBrite™ Backlights

Product Highlights

• Our MicroBrite™ Edge-lit backlights provides the highest flux density of any backlight in our portfolio.



General Specifications

	5		
	Part Number	Color	All Controls
	BT050050	625	0.13A Max
	BT050050	455, 530, WHI	0.18A Max
	BT050050	850	0.075A Max
Electrical Specifications	BT100100	625	0.32A Max
Electrical Specifications	BT100100	455, 530, WHI	0.44A Max
	BT100100	850	0.45A Max
	BT200100	625	0.67A Max
	BT200100	455, 530, WHI	0.92A Max
	BT200100	850	0.45A Max
Normal Operating Temperature	0 - 60°		

Standard Cable Information

Weight

2 m long -0/+150 mm (80" -0/+6") - 105°C rated PVC jacket, foil shield with drain.

BT050050 - 54.43g (1.92oz)

BT100100 - 195.04g (6.88oz)

BT200100 - 313.00g (11.04oz)



Photobiological Risk Factor

Exempt Applicable Wavelengths: 850

Group 1 (Low-Risk) Applicable Wavelengths: 455, 530, 625

Compliance

CE, RoHS, IEC 62471

IP Rating

IP50

Lumen Maintenance

L70 = 50,000 Hours

Part Number Key

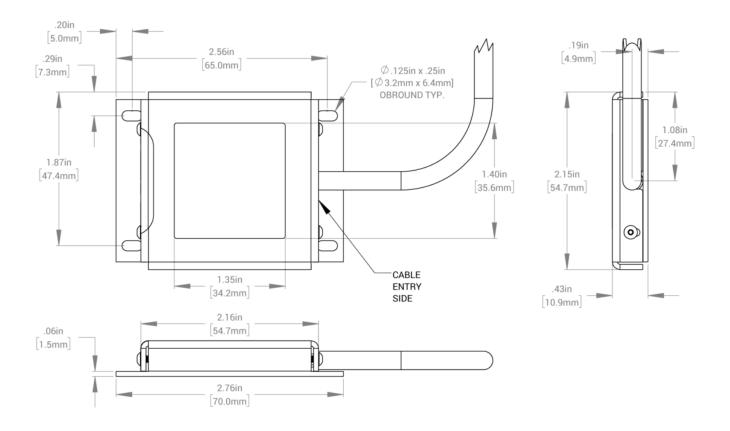
Model	Model Extension	-	Peak Wavelength	Connector/ Control	Light Conditioning Option	-	Alternative Connector
ВТ	XXXXXX	-	XXX	XX	Х	-	XXX
ВТ	050050 100100 200100		455 (blue) 530 (green) 625 (red) 850 (IR) WHI (white)	C1 C5 IC I3 I3S	C (Collimation) P (Polarizer)		M8 ¹ M12 ¹
numbers. Shipping: Stock Products: with	page for in-stock produ nin three days cts: within one to thr		¹ Available with IC,	13, and 13S			

2



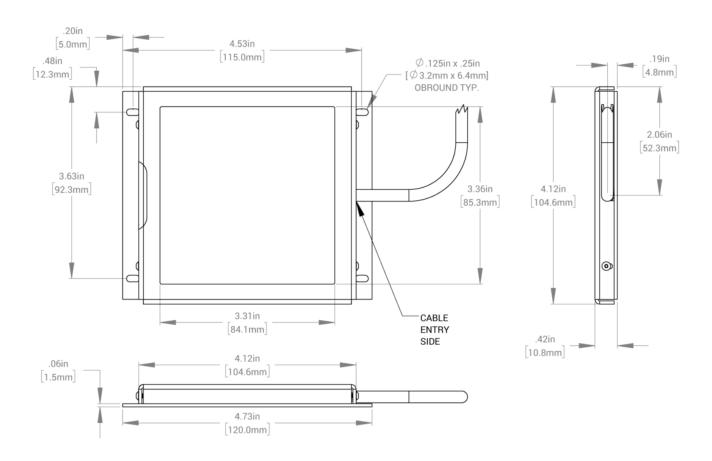
Mechanical Specs

[B050050]



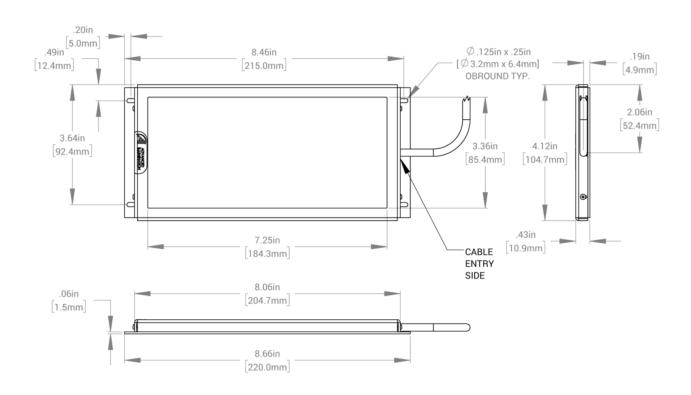


[B100100]



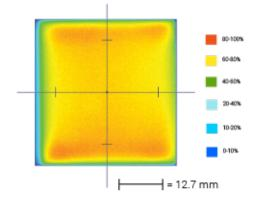


[B200100]



Optical Specs

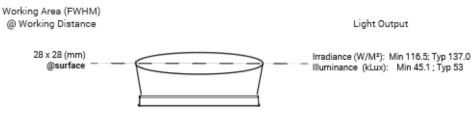
Intensity Distribution



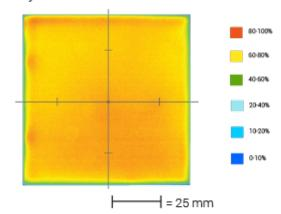
Optical measurement taken using BT050050-WHII3



Area of Illuminance & Intensity



Intensity Distribution

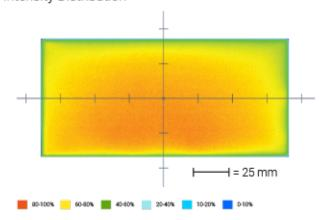


Optical measurement taken using BT100100-WHII3

Area of Illuminance & Intensity




Intensity Distribution



Optical measurement taken using BT200100-WHIIC



Area of Illuminance & Intensity





Standard Flying Lead Functions for IC, I3 and I3S Control Options

COLOR	IC FUNCTIONS	13/13S FUNCTIONS
BROWN	24 V DC	24 V DC
WHITE	0-10 V ANALOG DIMMING	RESERVED
BLUE	DC GND	DC GND
BLACK	PNP/ACTIVE LOW GATE	PNP/ACTIVE HIGH TRIGGER
GRAY	N/A	0-10 V ANALOG DIMMING

The functions listed above are applicable when this product is configured with built-in IC, I3, or I3S control, without the optional A-coded 5-position Male M12 or A-coded 4-position Male M8 connector.

M12 Connector Pinout Functions for IC, I3 and I3S Control Options

	PIN	IC FUNCTIONS	13/13S FUNCTIONS
2——————————————————————————————————————	1	24 V DC	24 V DC
	2	0-10 V ANALOG DIMMING	RESERVED
	3	DC GND	DC GND
34	4	PNP/ACTIVE LOW GATE	PNP/ACTIVE HIGH TRIGGER
	5	N/A	0-10 V ANALOG DIMMING

The functions listed above are only applicable when this product is configured with built-in IC, I3, or I3S control, with an A-coded 5-position Male M12 connector.

M8 Connector Pinout Functions for IC, I3 and I3S Control Options

	PIN	IC FUNCTIONS	13/13S FUNCTIONS
3——————————————————————————————————————	1	24 V DC	24 V DC
	2	0-10 V ANALOG DIMMING	0-10 V ANALOG DIMMING
4	3	DC GND	DC GND
· -	4	PNP/ACTIVE LOW GATE	PNP/ACTIVE HIGH TRIGGER

The functions listed above are only applicable when this product is configured with built-in IC, I3, or I3S control, with an A-coded 4-position Male M8 connector.

For details on operating configurations without built-in control (C1, C5, Q1, and Q4 control, when available), please refer to Advanced illumination's controller manuals.



Control Specs

C1 Connector	C5 Connector	IC	13	I3S
For use with: DCS Series Controllers	For use with: Pulsar 320 Strobe Controller.	Continous in-line controller Powered with: 24V power supply	Combination strobe/continous in-line controller Powered with: 24V power supply	Default-OFF strobe/continous in-line controller Powered with: 24V power supply



Warranty Information

Every Advanced illumination, Inc. (Ai) product is thoroughly inspected and tested before leaving the factory. Products are warranted to be free of defects in workmanship and materials for a period of FIVE YEARS from the original date of purchase. Should a defect develop during this period, customers may return the complete product, freight prepaid, to one of Ai's distributors or to the Ai factory. All product warranty returns require a Return Merchandise Authorization (RMA) number which is obtained from Customer Service. The RMA number must be clearly marked on the outside of the package. Ai will inspect the unit, and if a defect is found will, at our option, repair or replace the product without charge. Ai disclaims liability for any implied warranties, including implied warranties of "merchantability" and "fitness for a specific purpose." For products under warranty that have since been discontinued, Ai will make an effort to replace with equivalent parts; for circumstances that do not allow for equivalent replacement, Ai reserves the right to repair or replace these products with an updated version. Ai cannot be held responsible for the unauthorized or inappropriate use of its products. Any unauthorized repair or modifications will result in a voided warranty.

No Liability for Consequential Damages: In no event shall Ai be liable for any consequential, special, incidental, or indirect damages of any kind arising from the sale or use of the products.

Electromagnetic Compatibility

This product was tested and complies with the regulatory requirements and limits for electromagnetic compatibility (EMC) as stated in the product specifications. These requirements and limits are designed to provide reasonable protection against harmful interference only when the product is operated in its intended industrial electromagnetic environment. To minimize the potential for electromagnetic interference or unacceptable performance degradation, install and use this product in strict accordance with the instructions in the product documentation.

Customer Service

For information on existing orders, or to make an order adjustment, contact us Monday through Friday 8:00 am to 5:00 pm ET or send an email to orders@advancedillumination.com.

Company Information

Advanced Illumination

440 State Garage Road, Rochester, VT 05767

Phone: 802.767.3830 Fax: 802.767.2636

Email: info@advancedillumination.com

Web: advancedillumination.com

© 2021 Advanced illumination Inc. All rights reserved